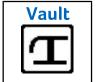


Under 12s Non - National Squad Individual All Around

No	Name		Team	Comp	D	VT1		D	UB		D	BB		D	FX		Τ	AA	
100	Francesca	Braunerova	Swansea	U12-NS	3.7	11.900	1 =	1.3	9.800	4 =	3.4	11.150	4	3.1	11.150	7 =	Τ	44.000	1
57	Ema	Grace Kandalova	Tolworth	U12-NS	3.5	11.700	7 =	2.4	10.000	3	2.8	10.350	13 =	3.1	11.350	4		43.400	2
74	Corinna	Gooderham	Abingdon	U12-NS	3.5	11.850	3	0.9	8.700	19	4.1	11.650	1	3.2	11.150	9		43.350	3
55	Daisy	Wise	Tolworth	U12-NS	3.5	11.900	1 =	1.8	9.300	12 =	2.7	10.500	11	3.0	11.500	1 =		43.200	4
3	Casey	Reid	Garioch Junior	U12-NS	3.3	11.650	9 =	1.1	9.550	8	4.3	10.750	7	3.3	11.050	11 =		43.000	5
109	Gracie-Jane	Prosser	Europa	U12-NS	3.5	11.450	14	2.2	10.200	2	3.1	10.050	16 =	3.0	11.200	5 =		42.900	6
91	Aniya	Barrado	Pipers Vale Sen	U12-NS	3.3	11.550	12 =	1.4	9.300	12 =	4.2	10.800	6	3.1	11.000	13		42.650	7
88	Erin	Berry	Bury Spectrum	U12-NS	3.5	11.750	5 =	1.0	9.200	14 =	3.8	10.650	9	3.1	10.950	14		42.550	8
76	Olivia	Kenny	Abingdon	U12-NS	3.5	11.650	9 =	1.2	9.800	6 =	4.1	10.700	8	3.3	10.350	19		42.500	9
18	Keira	Pedelty	South Durham B	U12-NS	3.5	11.800	4	2.8	9.200	14 =	3.9	10.350	13 =	3.2	10.250	22		41.600	10
58	Jessica	Cashman	Tolworth	U12-NS	2.0	10.600	22	1.2	8.100	21	2.8	11.250	3	2.9	11.500	1 =		41.450	11
159	Alexa	Evans	Wiltshire	U12-NS	3.5	10.500	25 =	1.1	9.500	9	3.0	10.000	18 =	3.0	11.100	10		41.100	12
160	Jenna	Caddy	Wiltshire	U12-NS	3.5	11.750	5 =	1.3	8.950	17	3.8	10.400	12	3.2	9.800	24		40.900	13
108	Aaliyah	Blake	Europa	U12-NS	2.8	11.250	16	1.9	9.350	11	2.9	8.850	24	2.9	11.200	5 =		40.650	14
19	Francesca	Gowland	South Durham B	U12-NS	3.5	11.550	12 =	1.0	9.050	16	3.6	9.000	23	2.9	10.850	16 =		40.450	15
132	Yvette	Flama	City of London	U12-NS	3.5	11.600	11	1.5	9.800	4 =	3.2	7.500	25	4.0	11.400	3		40.300	16
37	Ebony	Gaddum	Sandbach	U12-NS	2.4	10.500	25 =	1.9	8.800	18	3.6	10.000	18 =	3.0	10.900	15		40.200	17
39	Michaela	Sides	Sandbach	U12-NS	2.4	10.650	20 =	1.7	7.950	23	2.9	10.900	5	2.5	10.350	20		39.850	18
17	Abbey	Raine	South Durham B	U12-NS	2.4	10.950	19	1.8	8.650	20	3.5	9.150	21	3.1	10.850	16 =		39.600	19
36	Isabel	Ashman	Sandbach	U12-NS	2.0	10.650	20 =	0.9	5.300	24	2.9	10.050	16 =	2.6	10.050	23		36.050	20
163	Maya	Jakubowski	Wiltshire	U12-NS	0.0	0.000	27 =	2.6	10.400	1	3.9	11.600	2	2.9	11.050	11 =		33.050	21
140	Ellianne	Eaton	TNAG	U12-NS	3.5	11.700	7 =	0.0	0.000	25 =	3.7	10.500	10	2.8	10.250	21		32.450	22
95	Erin	Chestnutt	Basingstoke Junior	U12-NS	2.8	11.000	18	0.9	8.000	22	0.0	0.000	26 =	2.1	8.900	26		27.900	23
67	Sienna	Rishman	Portsmouth	U12-NS	3.5	11.300	15	0.0	0.000	25 =	0.0	0.000	26 =	3.4	9.750	25		21.050	24
1	Alethea	Klopper	Garioch Junior	U12-NS	2.0	10.600	23	0.0	0.000	25 =	0.0	0.000	26 =	2.6	10.400	18		21.000	25
135	Halle	Mathieson	Garioch Senior	U12-NS	0.0	0.000	27 =	0.0	0.000	25 =	3.2	9.550	20	2.9	11.150	7 =		20.700	26
71	Lucie	Denton	Dynamo B	U12-NS	3.5	11.150	17	0.0	0.000	25 =	0.0	0.000	26 =	2.4	8.550	27		19.700	27










All	Around
	AA

232	Amber	Meadow	Appley Bridge	U12-NS	3.5	10.550	24	0.0	0.000	25 =	0.0	0.000	26 =	0.0	0.000	28 =		10.550	28
182	Ava	Dealtry	Park Wrekin Jun	U12-NS	0.0	0.000	27 =	0.0	0.000	25 =	4.1	10.300	15	0.0	0.000	28 =		10.300	29
141	Keola	Silver	TNAG	U12-NS	0.0	0.000	27 =	1.7	9.800	6 =	0.0	0.000	26 =	0.0	0.000	28 =		9.800	30
152	Teja	Patel	Greenwich Royals	U12-NS	0.0	0.000	27 =	0.9	9.450	10	0.0	0.000	26 =	0.0	0.000	28 =		9.450	31
94	Eva	O'Sullivan	Basingstoke Junior	U12-NS	0.0	0.000	27 =	0.0	0.000	25 =	2.5	9.050	22	0.0	0.000	28 =	П	9.050	32

Under 12 National Squad Individual All Around

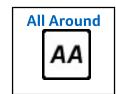
No	Name		Team	Comp	D	VT1			D	UB		D	BB		D	FX		AA	
78	Tiegan	Trafford	Abingdon	U12-S	3.7	11.600	6		2.9	10.350	2	4.5	11.550	1	4.3	12.150	1	45.650	1
120	Ellie	Cornforth	Pipers Vale Jun	U12-S	3.7	11.600	5		2.8	10.150	3	4.5	10.450	4	4.0	11.850	3	44.050	2
139	Ellen	Symonds	TNAG	U12-S	3.3	11.600	3	=	2.8	10.400	1	4.6	10.400	5	3.3	11.450	5	43.850	3
118	Aaliyah	Manning	Pipers Vale Jun	U12-S	3.3	11.700	2		1.4	8.900	4	4.4	11.250	2	4.4	11.950	2	43.800	4
122	Grace	Wardley	Pipers Vale Jun	U12-S	3.5	11.600	3	=	2.1	7.800	5	4.6	10.850	3	4.3	11.100	6	41.350	5
127	Shantae-Eve	Amankwaah	Bristol Hawks	U12-S	3.5	11.800	1		0.0	0.000	6 =	4.1	10.100	6	3.6	11.600	4	33.500	6











Espoir Non - National Squad Individual All Around

No	Name		Team	Comp	D	VT1			D	UB		D	BB			D	FX			AA	
56	Dixie	Lindsay	Tolworth	Espoir-NS	4.0	12.400	8		3.2	11.250	3	4.6	12.400	4		4.3	12.150	9		48.200	1
61	Kennedi	Foster	Dynamic	Espoir-NS	3.7	12.200	10	=	3.6	11.350	2	4.3	12.100	7		4.6	12.150	10	=	47.800	2
99	Faye	Ross	Swansea	Espoir-NS	3.7	12.250	9		2.6	10.600	12 =	4.4	12.150	5	=	4.1	12.200	8		47.200	3
215	Mercedes	Mary Moore	South Durham A	Espoir-NS	4.6	12.900	3		4.5	11.650	1	4.0	10.900	28	=	4.5	11.700	23		47.150	4
47	Рорру	Cunningham	West Lothian	Espoir-NS	3.7	12.100	14	н	1.0	10.000	22 =	4.5	12.550	1	=	4.0	12.000	16		46.650	5
103	Evelyn	Rose Kilikita	Warrington	Espoir-NS	3.5	11.750	31	=	2.7	11.200	4 =	4.3	11.650	13		4.0	11.950	17		46.550	6
191	Willow	Hughes	The Academy Jun	Espoir-NS	3.7	11.700	35	=	3.5	11.150	6	4.2	11.550	14		3.5	11.650	24	=	46.050	7
358	Paige	Carder	Aylesbury	Espoir-NS	3.3	11.700	35	=	3.7	11.200	4 =	4.0	10.900	28	=	3.8	12.050	14		45.850	8
30	Рорру	Wilkinson	Leeds	Espoir-NS	3.5	11.800	28	=	1.4	10.250	17 =	4.3	11.250	19	=	3.7	12.300	6	=	45.600	9
158	Veronika	Kritski	Plymouth Swallows	Espoir-NS	3.7	11.900	22	=	1.5	10.400	15	4.3	11.350	15		4.4	11.800	20		45.450	10
142	Leda	Hanna Rehus	TNAG	Espoir-NS	3.5	11.850	24	=	2.6	10.600	12 =	4.3	11.300	18		3.8	11.650	24	=	45.400	11
79	Charlotte	Cassidy	South Essex JunNon	Espoir-NS	3.7	12.100	14	=	2.9	9.650	31	4.2	11.200	21	=	4.1	12.300	6	=	45.250	12
81	Maggie	May Shepherd	South Essex JunNon	Espoir-NS	4.0	12.700	4		1.8	9.750	26 =	4.0	10.850	30		3.9	11.900	18		45.200	13
188	Касеу	Pratley	The Academy Jun	Espoir-NS	3.7	12.200	10	=	2.5	9.550	36	4.2	11.050	24		4.3	12.350	4		45.150	14
149	Anaïs	Bexley	Greenwich Royals	Espoir-NS	3.5	11.950	20		2.5	9.700	30	4.1	12.000	9		3.3	11.500	30		45.150	15
75	Kitty	Hitchens	Abingdon	Espoir-NS	3.7	11.900	22	=	1.3	9.600	33	4.0	11.700	12		4.1	11.800	21		45.000	16
156	Lily	Davis	Plymouth Swallows	Espoir-NS	3.7	12.150	12		1.4	9.900	25	4.3	11.000	25	=	4.0	11.750	22		44.800	17
184	Lauren	Jones	Park Wrekin Jun	Espoir-NS	3.5	11.800	28	=	2.6	10.600	12 =	4.3	10.550	39		4.1	11.850	19		44.800	18
181	Annabel	Shaw	Park Wrekin Jun	Espoir-NS	3.5	11.750	31	=	2.7	10.950	9	4.7	9.700	54		4.1	12.150	10	=	44.550	19
80	Ellie	Petroiu	South Essex JunNon	Espoir-NS	3.5	11.200	48		2.6	9.950	24	4.6	10.250	43		4.2	12.350	5		43.750	20
66	Kirsten	Jonker	Portsmouth	Espoir-NS	3.5	11.300	45		2.9	9.350	39	4.4	11.350	16	=	3.4	11.350	36		43.350	21
40	Amelie	Attwood	The Meapa	Espoir-NS	3.7	11.700	37		1.3	9.550	34 =	4.2	10.650	35	=	3.3	11.300	37	=	43.200	22
101	Niamh	Coffey	Swansea	Espoir-NS	3.5	11.750	31	=	0.9	8.500	52	3.8	11.250	19	=	3.3	11.450	31	=	42.950	23
113	Brooke	Murphy	DGC2K	Espoir-NS	3.5	11.650	38	=	0.8	8.950	46 =	3.7	11.350	16	=	3.3	11.000	44		42.950	24
64	Anais	Saunders	Portsmouth	Espoir-NS	3.7	12.000	17	=	2.8	9.750	26 =	3.8	9.950	47		4.1	11.250	42		42.950	25
13	Emily	Moorhead	City of Lisburn	Espoir-NS	4.0	12.600	5		1.5	9.150	42 =	4.6	9.800	50		4.2	11.300	39		42.850	26
223	Jamie-Leigh	Surtees	City of Newcastle	Espoir-NS	3.5	11.800	28	=	1.6	9.150	42 =	3.6	10.300	42		3.4	11.450	31	=	42.700	27
83	Sienna	Goodwin	South Essex JunNon	Espoir-NS	3.5	11.900	21		2.0	9.300	40	4.3	9.750	51		3.7	11.500	28	=	42.450	28











								•							-					
87	Olivia	Nicholas	Bury Spectrum	Espoir-NS	3.5	11.600	40	=	0.7	8.800	50	3.	10.600	38	3.1	11.200	43		42.200	29
72	Molly	Mcnaugher	Dynamo B	Espoir-NS	3.3	11.300	44		2.9	9.650	32	4.1	10.650	35 =	3.8	10.450	55	=	42.050	30
96	Jessica	Siertsema	Basingstoke Junior	Espoir-NS	3.5	11.600	40	=	1.1	8.900	49	4.(10.650	33 =	3.1	10.850	48		42.000	31
52	Ayesha	Abdullahi	Appley Bridge	Espoir-NS	4.0	12.550	6		1.9	10.300	16	3.4	8.100	59	4.1	10.550	53		41.500	32
69	Bethan	Light	Dynamo B	Espoir-NS	3.5	11.250	46	=	2.6	8.750	51	3.9	10.000	46	3.8	11.400	35		41.400	33
70	Emma	Glasspool	Dynamo B	Espoir-NS	4.0	12.500	7		2.3	8.250	53 :	= 3.8	8.700	57	3.9	11.450	34		40.900	34
25	Zoe	Wheatley	Exeter	Espoir-NS	3.5	10.400	54		1.8	8.950	46 :	= 4.(10.700	32	3.4	10.550	52		40.600	35
116	Piper	Uribe	DGC2K	Espoir-NS	3.5	11.250	46	=	1.1	9.100	45	3.3	9.850	48	3.1	10.150	58		40.350	36
16	Lexie	Seymour	South Durham B	Espoir-NS	3.7	10.900	51		1.3	8.250	53 :	= 2.8	10.100	45	3.6	10.950	45		40.200	37
97	Josie	Clark	Basingstoke Junior	Espoir-NS	3.5	11.750	31	=	0.8	7.700	58	2.1	8.900	56	2.8	10.850	47		39.200	38
98	Zoe	Perryment	Basingstoke Junior	Espoir-NS	3.5	10.750	53		0.9	8.150	55	2.4	10.350	40	1.9	9.900	59		39.150	39
200	Madison	Morgan	The Academy Sen	Espoir-NS	4.6	13.250	1		0.0	0.000	60 :	= 4.3	11.750	11	4.4	12.450	3		37.450	40
177	Emma	Wilkinson	South Essex JunSquad	Espoir-NS	3.5	11.850	24	=	0.0	0.000	60 :	= 4.	12.550	1 =	4.4	12.750	2		37.150	41
11	Abbie	Corbett	City of Lisburn	Espoir-NS	3.5	11.500	42		2.9	7.200	59	4.	8.550	58	3.4	9.750	60		37.000	42
208	Mali	Morgan	Clwb Cymru	Espoir-NS	3.5	11.850	24	=	0.0	0.000	60 :	= 4.0	12.500	3	4.3	11.650	24	=	36.000	43
179	Paige	Moroney	South Essex JunSquad	Espoir-NS	0.0	0.000	57	=	3.7	11.100	7	4.0	11.950	10	4.7	12.850	1		35.900	44
187	Fern	Hughes	The Academy Jun	Espoir-NS	3.7	12.100	14	=	2.5	9.700	29	0.0	0.000	61 =	3.9	12.150	10	=	33.950	45
230	Molly	Symonds	Dynamo A	Espoir-NS	0.0	0.000	57	=	3.3	10.650	11	4.4	10.650	33 =	3.8	12.000	15		33.300	46 =
183	Julia	French	Park Wrekin Jun	Espoir-NS	3.5	11.950	19		2.6	10.100	20	0.0	0.000	61 =	3.5	11.250	40	=	33.300	46 =
146	Rhianna	Oldfield	Gymmagic	Espoir-NS	0.0	0.000	57	=	2.6	10.700	10	4.1	11.000	25 =	3.9	11.450	31	=	33.150	48
110	Niambh	O'Shea	Europa	Espoir-NS	0.0	0.000	57	=	1.3	9.500	37	4.3	12.150	5 =	3.2	10.500	54		32.150	49
339	Talia	Lazell	Europa	Espoir-NS	2.8	11.050	49		0.0	0.000	60 :	= 3.3	9.750	52 =	3.0	11.250	40	=	32.050	50
29	Madison	Ockerby	Leeds	Espoir-NS	0.0	0.000	57	=	2.6	8.150	56	4.1	12.000	8	3.5	11.650	24	=	31.800	51
114	Ruby	Scott	DGC2K	Espoir-NS	2.8	10.850	52		0.0	0.000	60 :	= 2.9	10.300	41	2.8	10.450	55	=	31.600	52
51	Abigail	Smith	Appley Bridge	Espoir-NS	0.0	0.000	57	=	1.3	9.250	41	4.	10.800	31	3.5	11.300	37	=	31.350	53
12	Abbie	Marshall	City of Lisburn	Espoir-NS	3.7	10.350	56		3.4	10.250	17 :	= 0.0	0.000	61 =	4.2	10.700	51		31.300	54
128	Kiera	Robinson	City of London	Espoir-NS	3.5	11.650	38	=	1.6	10.000	22 :	= 3.3	9.550	55	0.0	0.000	61	=	31.200	55
93	Mya	Patel	Pipers Vale Sen	Espoir-NS	0.0	0.000	57	=	2.6	10.050	21	3.4	10.150	44	2.9	10.750	49	=	30.950	56
107	Olivia	Marsh	Warrington	Espoir-NS	3.7	12.150	13		0.0	0.000	60 -	= 0.0	0.000	61 =	3.9	11.500	28	=	23.650	57
210	Sofia	Micallef	Clwb Cymru	Espoir-NS	4.6	13.200	2		3.1	10.200	19	0.0	0.000	61 =	0.0	0.000	61	=	23.400	58
193	Gabriella	Williams	Park Wrekin Sen	Espoir-NS	0.0	0.000	57	=	0.0	0.000	60 :	= 4.0	11.100	23	4.3	12.150	10	=	23.250	59











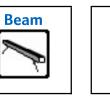
																			-		
312	Tilly	Bee	West Lothian	Espoir-NS	3.7	12.000	17	П	0.0	0.000	60 =	4.0	11.200	21	=	0.0	0.000	61	=	23.200	60
225	Maisie	Cooke	City of Newcastle	Espoir-NS	3.5	10.400	55		0.0	0.000	60 =	0.0	0.000	61	=	2.9	10.900	46		21.300	61
154	Elisha-Grace	Mansell	Plymouth Swallows	Espoir-NS	3.5	11.350	43		1.3	9.400	38	0.0	0.000	61	=	0.0	0.000	61	=	20.750	62
155	Ruby	Frost	Plymouth Swallows	Espoir-NS	0.0	0.000	57	П	0.0	0.000	60 =	3.6	9.850	49		3.1	10.750	49	=	20.600	63
137	Rebecca-Ann	Greig	Garioch Senior	Espoir-NS	2.4	11.000	50		0.9	8.950	48	0.0	0.000	61	=	0.0	0.000	61	=	19.950	64
68	Summer	Harris	Portsmouth	Espoir-NS	0.0	0.000	57	П	2.1	9.150	42 =	4.2	10.650	35	=	0.0	0.000	61	=	19.800	65
226	Chloe	Scott	City of Newcastle	Espoir-NS	0.0	0.000	57	П	2.3	11.000	8	2.9	8.100	60		0.0	0.000	61	=	19.100	66
73	Rio	Gawne-Cain	Dynamo B	Espoir-NS	0.0	0.000	57	=	1.2	7.950	57	4.1	9.750	52	=	0.0	0.000	61	=	17.700	67
28	Abbie	Grafton	Leeds	Espoir-NS	3.7	11.850	24	=	0.0	0.000	60 =	0.0	0.000	61	=	0.0	0.000	61	=	11.850	68
190	Ruby	Walsh	The Academy Jun	Espoir-NS	0.0	0.000	57	П	0.0	0.000	60 =	3.9	11.000	25	=	0.0	0.000	61	=	11.000	69
21	Caitlin	Greenstreet	Exeter	Espoir-NS	0.0	0.000	57	П	0.0	0.000	60 =	0.0	0.000	61	=	3.2	10.250	57		10.250	70
38	Lacey	Quinn	Sandbach	Espoir-NS	0.0	0.000	57	=	2.3	9.750	26 =	0.0	0.000	61	=	0.0	0.000	61	=	9.750	71
125	Mia	Wilson	Bristol Hawks	Espoir-NS	0.0	0.000	57	=	2.4	9.550	34 =	0.0	0.000	61	=	0.0	0.000	61	=	9.550	72

Espoir Nationl Squad Individual All Around

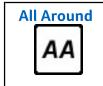
No	Name		Team	Comp	D	VT1			D	UB		D	BB		D	FX		AA	
196	Mia	Evans	Park Wrekin Sen	Espoir-S	4.6	13.300	1	2	4.3	12.450	1	4.5	12.200	2	4.8	12.700	2	50.650	1
207	Jea	Brittany Maracha	Clwb Cymru	Espoir-S	4.6	12.800	3	0	3.6	10.850	3	4.4	12.250	1	4.3	12.850	1	48.750	2
209	Poppy-Grace	Stickler	Clwb Cymru	Espoir-S	4.6	13.100	2		3.3	10.400	4	5.0	11.850	3	4.4	12.300	4	47.650	3
168	Lilli-Clo	Thorp-Richens	Aylesbury	Espoir-S	4.0	12.400	4	0	3.4	10.200	5	4.3	10.750	4	4.3	12.200	5	45.550	4
138	Alina	Ciausu	TNAG	Espoir-S	4.0	11.250	5		3.5	11.250	2	4.3	10.350	5	4.6	12.700	3	45.550	5









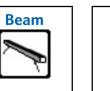


Junior Non - National Squad Individual All Around

No	Name		Team	Comp	D	VT1			D	UB		D	BB		D	FX			AA	
180	Teegan	Milligan	South Essex JunSquad	Junior-NS	4.6	12.950	6		4.3	12.250	2	4.8	12.600	1	4.4	12.000	18		49.800	1
126	Roxanne	Price	Bristol Hawks	Junior-NS	4.6	13.050	3		4.1	11.100	8 =	4.7	12.550	3	4.2	12.100	15	=	48.800	2
151	Rosie	Bayliss	Greenwich Royals	Junior-NS	4.6	12.850	7		4.0	12.300	1	4.8	9.900	36	4.8	13.100	1		48.150	3
194	Isabella	Wheeldon	Park Wrekin Sen	Junior-NS	4.6	13.200	1		3.6	10.450	18 =	4.6	12.550	2	4.6	11.750	26	=	47.950	4
202	Crystelle	Lake	City of Glasgow	Junior-NS	4.1	12.450	12	=	3.5	10.700	16	5.0	11.900	10	4.2	12.700	2		47.750	5
144	Keira	Thornton	Gymmagic	Junior-NS	4.6	13.050	4	=	4.1	10.750	15	4.7	11.750	12	4.3	12.200	12	=	47.750	6
205	Millie	Redford	City of Glasgow	Junior-NS	3.7	12.150	17		2.8	10.800	13 =	4.6	12.250	4 =	4.4	12.400	7		47.600	7
26	Shanna-Kae	Grant	Leeds	Junior-NS	4.0	12.600	8	=	4.8	11.100	8 =	4.2	11.000	21 =	4.2	12.350	10		47.050	8
124	Emily	Edge	Bristol Hawks	Junior-NS	3.5	11.900	22		3.3	11.550	3 =	4.4	10.600	24 =	4.1	12.050	17		46.100	9
222	Evie	Mcgill	City of Newcastle	Junior-NS	3.5	11.850	25	=	2.3	10.800	13 =	3.9	11.550	13	4.0	11.800	22	=	46.000	10
185	Tamzin	Hughes	Park Wrekin Jun	Junior-NS	4.0	12.400	14		3.8	11.500	5	4.0	9.300	40	4.3	12.350	8	=	45.550	11
53	Nikita	Peprah	Appley Bridge	Junior-NS	3.7	11.900	23	=	3.5	10.350	20	4.2	11.100	17	4.5	12.200	12	=	45.550	12
121	Emily	Roper	Pipers Vale Jun	Junior-NS	4.6	13.050	4	=	3.6	8.550	40	4.2	11.200	16	4.4	12.550	3		45.350	13
41	Chrystal	Touch	The Meapa	Junior-NS	3.7	11.400	38	=	2.5	11.050	10 =	4.3	11.800	11	3.3	11.100	33		45.350	14
8	Mia	Perryment	Basingstoke Senior	Junior-NS	3.7	11.900	23	=	1.1	9.500	33 =	3.8	11.950	8	4.1	11.800	22	=	45.150	15
189	Emily	Todd	The Academy Jun	Junior-NS	4.0	11.100	43		3.5	9.400	35	4.2	12.250	4 =	4.3	12.350	8	=	45.100	16
224	Laura	Nelson	City of Newcastle	Junior-NS	4.8	13.100	2		3.3	11.050	10 =	3.9	9.650	37	4.2	11.250	30	=	45.050	17
148	Akielah	Ashman-Howe	Greenwich Royals	Junior-NS	3.5	11.800	28		2.8	10.300	22	3.8	11.050	18 =	4.3	11.750	26	=	44.900	18
89	Abigail	Roper	Pipers Vale Sen	Junior-NS	4.1	12.500	11		2.7	9.950	24 =	4.2	10.250	29	4.2	12.100	15	=	44.800	19
129	Муа	Amede	City of London	Junior-NS	3.5	11.600	36		2.0	9.800	28 =	4.1	11.050	18 =	4.6	11.900	20		44.350	20
106	Lauren	Sims	Warrington	Junior-NS	3.7	11.850	25	=	2.9	9.800	28 =	3.7	11.300	15	3.8	11.200	32		44.150	21
44	Shannon	Baker	The Meapa	Junior-NS	3.5	11.650	33	=	3.2	9.950	24 =	4.8	10.500	26 =	4.4	11.800	22	=	43.900	22
65	Anna	Bridge	Portsmouth	Junior-NS	3.3	11.450	37		3.7	10.350	21	4.4	10.050	34	3.5	11.500	28		43.350	23
50	Abby	Meadow	Appley Bridge	Junior-NS	3.5	11.800	29		3.5	10.050	23	4.3	10.500	26 =	4.0	10.950	37		43.300	24
130	Nicole	Ferrara	City of London	Junior-NS	4.0	12.250	16		1.4	9.650	31	3.6	9.000	41	3.9	11.800	22	=	42.700	25
5	Teagan	Batho	Garioch Junior	Junior-NS	3.5	11.700	30	=	1.1	9.750	30	4.0	10.200	30	4.2	10.650	39		42.300	26
48	Unnam	Chaudry	West Lothian	Junior-NS	3.5	11.700	30	=	1.0	8.050	41	3.6	11.500	14	3.5	9.950	41		41.200	27
43	Рорру	Morrison	The Meapa	Junior-NS	3.7	11.650	35		1.3	8.600	38	4.3	10.150	32 =	4.1	10.750	- 38		41.150	28







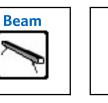





												-			-				
9	Olivia	Phillips	Basingstoke Senior	Junior-NS	4.0	12.300	15		1.8	8.000	42 =	3.6	9.450	39	3.9	10.950	36	40.700	29
7	Katie	Curran	Basingstoke Senior	Junior-NS	3.5	11.850	25	н	0.8	7.450	44	2.6	10.150	32 =	3.1	9.900	42	39.350	30
85	Jasmine	Thomas	Bury Spectrum	Junior-NS	2.8	11.250	41		1.7	8.850	36	3.2	8.050	43	3.2	11.000	34 =	39.150	31
22	Carly	Cox	Exeter	Junior-NS	3.7	12.050	19		1.0	7.300	45	4.1	8.500	42	3.2	11.000	34 =	38.850	32
150	Madeleine	Roberts	Greenwich Royals	Junior-NS	4.0	12.550	10		0.0	0.000	46 =	4.7	12.050	7	4.2	12.550	4	37.150	33
219	Sofia	Meadows	City of Birmigham	Junior-NS	0.0	0.000	45	=	2.8	11.300	6	4.6	11.950	9	4.5	12.450	5 =	35.700	34
212	Honor	Rouse	South Durham A	Junior-NS	3.3	11.650	33	Ш	0.0	0.000	46 =	4.5	11.000	21 =	4.0	11.950	19	34.600	35 =
60	Jessica	Wright	Dynamic	Junior-NS	4.0	12.450	12	=	0.0	0.000	46 =	4.3	9.950	35	4.0	12.200	12 =	34.600	35 =
218	Montana	Leith- Mulley	City of Birmigham	Junior-NS	4.0	12.600	8	=	2.1	9.500	33 =	0.0	0.000	46 =	4.2	12.450	5 =	34.550	37
227	Elise	Blissett	Dynamo A	Junior-NS	3.7	12.000	20		0.0	0.000	46 =	3.9	10.150	31	4.1	12.300	11	34.450	38
211	Amelia	Thomas	Clwb Cymru	Junior-NS	0.0	0.000	45	Ш	4.1	11.150	7	0.0	10.800	23	0.0	11.400	29	33.350	39
46	Lauren	McCormack	West Lothian	Junior-NS	0.0	0.000	45	Ш	3.0	8.550	39	4.0	12.150	6	3.8	11.850	21	32.550	40
214	Charlotte	Moralee	South Durham A	Junior-NS	3.7	11.050	44		2.7	10.600	17	4.3	10.600	24 =	0.0	0.000	44 =	32.250	41
4	Layla	Williams	Garioch Junior	Junior-NS	3.3	11.400	38	=	1.3	9.600	32	3.5	10.250	28	0.0	0.000	44 =	31.250	42
2	Brooke	Masson	Garioch Junior	Junior-NS	0.0	0.000	45	=	3.5	9.850	26	4.1	9.500	38	3.2	9.900	43	29.250	43
176	Ellie	Gargett	South Essex JunSquad	Junior-NS	3.5	12.100	18		3.6	11.550	3 =	0.0	0.000	46 =	0.0	0.000	44 =	23.650	44
204	Sophie	Macpherson	City of Glasgow	Junior-NS	3.3	11.250	42		0.0	0.000	46 =	4.4	11.050	20	0.0	0.000	44 =	22.300	45
203	Eilidh	Gorrell	City of Glasgow	Junior-NS	0.0	0.000	45	Ш	2.1	10.450	18 =	0.0	0.000	46 =	3.3	11.250	30 =	21.700	46
111	Sasha	Smith	Europa	Junior-NS	3.5	11.300	40		2.0	9.850	27	0.0	0.000	46 =	0.0	0.000	44 =	21.150	47
220	Sophia	Cabrera	City of Birmigham	Junior-NS	0.0	0.000	45	Ш	4.1	10.850	12	2.6	5.500	45	0.0	0.000	44 =	16.350	48
14	Rachael	Mcmaster	City of Lisburn	Junior-NS	0.0	0.000	45	=	2.4	8.000	42 =	2.9	7.900	44	0.0	0.000	44 =	15.900	49
143	Abigail	Duckworth	Gymmagic	Junior-NS	3.7	11.950	21		0.0	0.000	46 =	0.0	0.000	46 =	0.0	0.000	44 =	11.950	50
162	Violet	Browne	Wiltshire	Junior-NS	3.5	11.700	30	=	0.0	0.000	46 =	0.0	0.000	46 =	0.0	0.000	44 =	11.700	51
131	Maria	Pereira	City of London	Junior-NS	0.0	0.000	45	=	0.0	0.000	46 =	0.0	0.000	46 =	3.2	10.350	40	10.350	52
62	Taylor	Richardson	Dynamic	Junior-NS	0.0	0.000	45	=	2.4	8.700	37	0.0	0.000	46 =	0.0	0.000	44 =	8.700	53





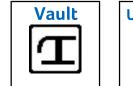




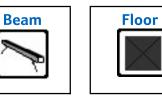


Junior National Squad Individual All Around

No	Name		Team	Comp	D	VT1)	UB		D	BB		D	FX			AA	
167	Jessica	Gadirova	Aylesbury	Junior-S	4.6	13.800	2	4	.3 12	2.350	2 =	4.9	13.400	1	4.8	13.200	2		52.750	1
166	Jennifer	Gadirova	Aylesbury	Junior-S	5.4	14.550	1	4	.4 12	2.300	4	5.3	12.200	3	5.1	13.400	1		52.450	2
178	Halle	Hilton	South Essex JunSquad	Junior-S	4.6	13.300	3	4	.2 12	2.400	1	5.0	11.800	5	4.3	12.500	6	=	50.000	3
197	Alice	Sumners	The Academy Sen	Junior-S	4.0	12.700	5	4	.1 11	1.350	7	4.7	12.700	2	4.4	12.800	4		49.550	4
157	Ruby	Stacey	Plymouth Swallows	Junior-S	4.6	13.000	4	4	.4 12	2.350	2 =	4.4	11.600	7	4.4	12.500	6	=	49.450	5
170	Alia	Leat	Heathrow	Junior-S	5.0	12.200	7	4	.2 1	1.700	6	5.3	11.850	4	4.8	12.900	3		48.650	6
217	Lucy	Lewis	City of Birmigham	Junior-S	4.0	12.550	6	4	.4 11	1.800	5	4.8	11.650	6	4.4	12.500	5		48.500	7










Senior Non - National Squad Individual All Around

No	Name		Team	Comp	D	VT1			D	UB			D	BB		1)	FX			AA	
174	Danusia	Francis	Heathrow	Senior-NS	4.6	12.950	4		5.2	13.300	1		4.8	13.350	1	4.	9	12.700	3	=	52.300	1
145	Megan	Bridge	Gymmagic	Senior-NS	5.0	13.600	2		4.5	10.900	12		4.7	13.200	2	4.	5	12.800	2		50.500	2
198	Amelia	Knight	The Academy Sen	Senior-NS	3.3	11.650	26		4.7	12.850	2		4.7	12.450	5	4.	5	12.850	1		49.800	3
173	Jessica	Castles	Heathrow	Senior-NS	4.0	12.550	12	=	4.8	11.850	6		5.1	12.500	4	4.	4	12.700	3	=	49.600	4
171	Chiara	Bunce	Heathrow	Senior-NS	4.6	12.850	6		4.3	11.650	8		4.8	12.100	6	4.	4	12.450	8	=	49.050	5
206	Sarah	Mckenzie	City of Glasgow	Senior-NS	4.0	12.700	- 7		3.0	11.400	10		4.5	12.100	7	4.	4	12.700	3	=	48.900	6
123	Caitlin	Lochhead	Bristol Hawks	Senior-NS	4.0	12.600	9	Π	3.0	10.850	13		4.7	11.500	12	4.	9	12.650	6		47.600	7
133	Isabella	Tolometti	Garioch Senior	Senior-NS	3.5	11.800	23	=	4.1	12.350	4	=	4.7	11.550	11	4.	0	11.800	19		47.500	8
59	Ellie	Patrick	Dynamic	Senior-NS	4.0	12.600	8		3.4	11.550	9		3.9	10.450	17	4.	2	12.450	10		47.050	9
63	Shannon	Archer	Dynamic	Senior-NS	4.6	13.250	3		4.3	10.600	14		4.0	10.050	21	4.	3	12.450	8	=	46.350	10
104	Jess	Adamson	Warrington	Senior-NS	3.7	12.200	18		2.4	11.100	11		4.3	11.950	8	4.	4	11.050	24	=	46.300	11
213	Leah	Rockett	South Durham A	Senior-NS	4.0	12.350	16	=	3.1	10.300	20		4.3	11.700	10	3.	9	11.500	21		45.850	12
147	Megan	Bramley	Gymmagic	Senior-NS	4.0	12.600	9	П	3.1	10.550	15		3.7	10.150	20	4.	2	12.050	14		45.350	13
24	Rochelle	Hamilton-Kendall	Exeter	Senior-NS	4.0	12.550	12	=	2.6	10.100	22		4.2	10.800	14	4.	0	11.650	20		45.100	14
27	Lauren	Billingham	Leeds	Senior-NS	3.7	12.000	22		4.1	10.450	16		4.1	9.750	22	4.	1	12.300	11		44.500	15
231	Tayah	Askham	Dynamo A	Senior-NS	4.0	12.550	12	=	3.3	10.150	21		4.2	10.400	18	4.	1	11.150	23		44.250	16
134	Erin	Fraser	Garioch Senior	Senior-NS	4.0	12.600	9	Ш	3.0	10.050	23		3.8	9.100	24	4.	1	12.200	12	=	43.950	17
86	Lucy	Robinson	Bury Spectrum	Senior-NS	3.5	11.400	27		4.1	9.000	26	=	4.4	11.300	13	4.	5	11.850	17		43.550	18
136	Megan	Hannah Wright	Garioch Senior	Senior-NS	3.7	12.000	21		1.5	9.000	26	=	3.8	9.300	23	4.	3	11.900	16		42.200	19
10	Niamh	Taylor	Basingstoke Senior	Senior-NS	3.5	10.750	29		1.2	7.150	29		3.7	10.700	15	3.	5	11.050	24	=	39.650	20
102	Holly	Jones	Swansea	Senior-NS	5.0	13.750	1		0.0	0.000	30	=	5.0	11.850	9	4.	6	12.500	7		38.100	21
45	Ellie	Russell	West Lothian	Senior-NS	4.6	12.950	5		4.5	11.750	7		0.0	0.000	27 =	4.	7	12.200	12	=	36.900	22
90	Crystal	Watts	Pipers Vale Sen	Senior-NS	3.7	12.150	19		0.0	0.000	30	=	3.3	8.950	26	3.	7	11.850	18		32.950	23
15	Rebecca	Geddis	City of Lisburn	Senior-NS	3.7	11.000	28		0.0	0.000	30	=	4.5	10.250	19	4.	4	11.350	22		32.600	24
23	Flo	Evans	Exeter	Senior-NS	3.5	11.700	25		1.0	8.600	28		3.9	9.000	25	0.	0	0.000	26	=	29.300	25
105	Lauren	Jones	Warrington	Senior-NS	0.0	0.000	30	=	4.2	12.350	4	=	5.0	13.000	3	0.	0	0.000	26	=	25.350	26
195	Isla	Warr	Park Wrekin Sen	Senior-NS	4.0	12.500	15		4.5	12.600	3		0.0	0.000	27 =	0.	0	0.000	26	=	25.100	27
228	Emily	Burke	Dynamo A	Senior-NS	4.0	12.350	16	=	3.9	10.450	17		0.0	0.000	27 =	0.	0	0.000	26	=	22.800	28







Floor



216	Mia	Scott	South Durham A	Senior-NS	0.0	0.000	30 :	=	4.1	10.350	19	0.0	0.000	27 :	-	3.9	11.950	15		22.300	29		
115	Olivia	Young	DGC2K	Senior-NS	3.7	11.800	23 :	=	2.0	10.000	24	0.0	0.000	27 :	-	0.0	0.000	26 =		21.800	30		
92	Millie	Finbow	Pipers Vale Sen	Senior-NS	3.7	12.100	20		2.5	9.400	25	0.0	0.000	27 :	-	0.0	0.000	26 =		21.500	31		
117	Rosa	Holm-Huxley	DGC2K	Senior-NS	0.0	0.000	30 :	=	3.0	10.400	18	4.1	10.700	16		0.0	0.000	26 =		21.100	32		

Senior National Squad Individual All Around

No	Name		Team	Comp	D	VT1		C		UB		D	BB			D	FX		AA	
229	Kelly	Simm	Dynamo A	Senior-S	5.2	13.550	2	6.	1 13	3.300	2	4.8	13.200	1		5.1	13.500	2	53.550	1
192	Alice	Kinsella	Park Wrekin Sen	Senior-S	5.4	14.200	1	5.	8 12	2.700	5	5.3	12.750	3	=	5.1	13.350	4	53.000	2
201	Phoebe	Jakubczyk	The Academy Sen	Senior-S	4.6	13.300	4	5.	2 13	3.050	3	4.7	12.450	5		4.9	13.350	3	52.150	3
161	Jessica	Daykin	Wiltshire	Senior-S	4.6	13.200	5	4.	4 12	2.950	4	5.2	13.050	2		4.8	12.800	5	52.000	4
221	Taeja	James	City of Birmigham	Senior-S	5.0	13.450	3	0.	0 0	.000	6	5.5	12.750	3	=	5.8	13.700	1	39.900	5
199	Amelie	Morgan	The Academy Sen	Senior-S	0.0	0.000	6	5.	6 13	3.850	1	0.0	0.000	6		0.0	0.000	6	13.850	6